# **Specifications for BA Espresso Book Machine Submission**

Please follow the specifications outlined below in preparing a digital copy of a book to be printed on demand using the Espresso Book machine of BA. Adhering to these specifications is essential so that we can accurately process your submissions. For inquiries, please email <u>espressobook@bibalex.org</u>

## 1. File Format

The needed format is PDF (Portable Document Format). If the file is in another format, it needs to be converted to PDF before submission to BA.

## 2. Folder Structure

Each book should consist of two files:


- 1. "block.pdf": the block or the content of the book
- 2. "cover.pdf": the book cover

Each book should be stored in a separate folder containing these two files. The name of the folder should be unique to each book and should be inserted in the Excel sheet along with the metadata of the book as explained in section 4.

## 3. Files Specifications

#### A. Block File

- File name: "block.pdf"
- Format: **PDF**
- Resolution: The final size of the book should not exceed 70 MB. Therefore, our recommendation for the resolution used in producing the book is as follows:
  - If the book contains mainly text, then use **300 dpi** resolution
  - If the book contains a large number of images that produces a file size larger than 70 MB using 300 dpi, then decrease the resolution to 150 dpi.
- Fonts: All fonts should be **embedded**
- The file should **not** contain printing marks




- The file should **not** include the cover
- Number of pages:
  - They should be **even** number of pages -
  - They should be less than 450 pages; otherwise you need to divide the book into multiple volumes
- The page size should be according to the following table

	Max (inch)	Min (inch)							
Width	7.75	4.75							
Height	10.4	7.0							
Note: $1$ inch = 2.54 cm									


### **B.** Cover File

- File name: "cover.pdf"
- Format: PDF
- Resolution: 300 dpi
- The cover should be a **single page** containing the following:
  - -Front cover
  - Spine (Thickness = (0.002'' \* pages ) + 0.04 [inch]) \_ \_
  - Back cover

For Arabic books, the front cover should be on the left. For English books, the front cover should be on the right (refer to figures below).

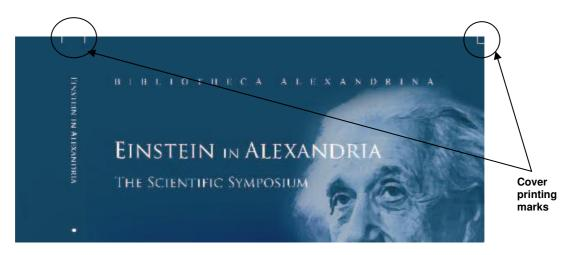


English book cover




Arabic book cover

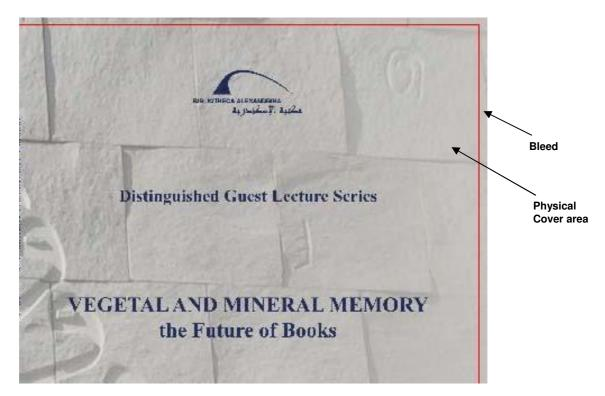
- the cover should be **colored**
- the cover should **not** contain printing marks



• The cover should **not** be a jacket cover



Please note that some bleed shall be added to the cover (*1 inch from each side*). The bleed is an extra space added around the physical cover area.



# 4. Metadata

Metadata is the information describing the book such as author and publisher. For each book, the following information should be available:

### A. Book Attributes:

- Title
- Series
- Author
- Editor
- Publisher
- Subject

- Year: Publishing year
- Language: (Arabic, English, ...)
- Description

#### **B.** File attributes:

- Folder: Folder name of the book
- Width: The width of the inner book pages (in inches, excluding bleed) as displayed in Adobe Acrobat properties (File > Document Properties...).
- Height: The height of the inner book pages (in inches, excluding bleed) as displayed in Adobe Acrobat properties (File > Document Properties...).
- Pages: Number of pages (even numbered)

For fields which may hold multiple entries (Author, Editor, Publisher, Subject), entries should be separated by a slash (/).

For example:

Subject: "History/Religion" Subject: "Science/Computer/Technology" Editor: "Margaret Ferguson/Jon Stallworthy/Mary Jo Salter/Margaret W. Ferguson" Author: "Laurence Perrine/Thomas R. Arp/Greg Johnson"

All metadata should be entered in an Excel sheet (attached) as shown below.

Book Attributes							File Attributes					
Title	Author	Series	Editor	Publisher	Subject	Year	Language	Description	Width	Height	Pages	Folder Name

Excel sheet fields